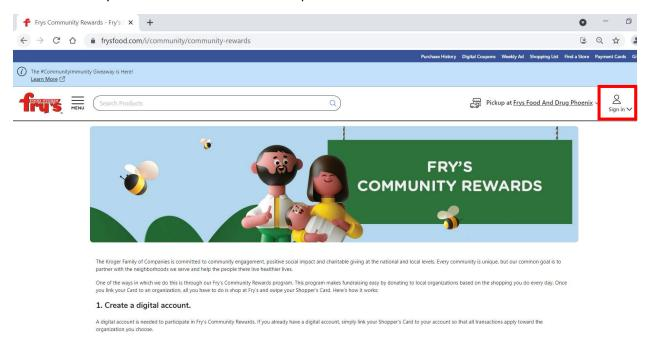
Step 1) Go to https://www.frysfood.com/i/community/community-rewards

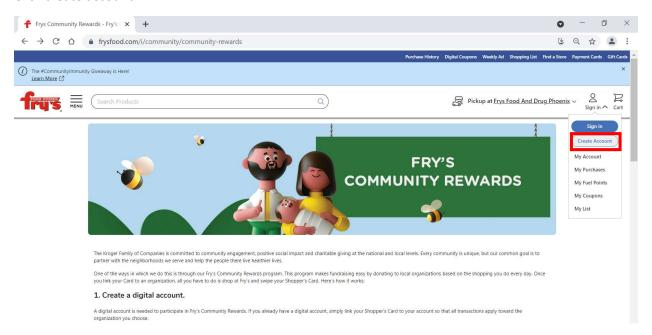
Step 2)

If you already have an account with Fry's Rewards, then sign in and skip Steps 3-5. If you do not have an account with Fry's Rewards then continue to Step 3.



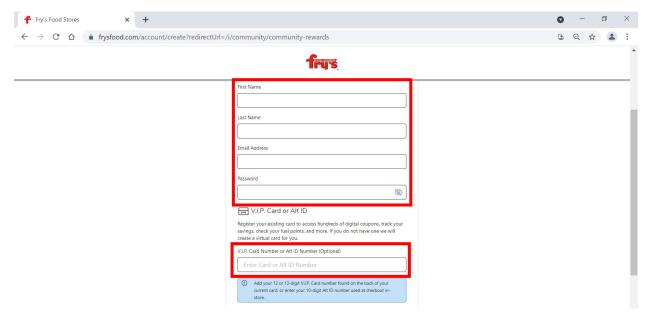
Step 3)

Click create account.



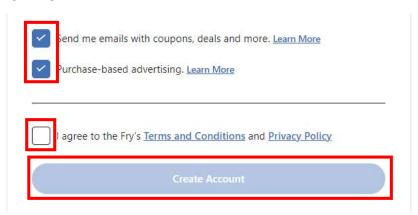
Step 4)

Enter your First Name, Last Name, Email Address, and create a password. If you currently have a phone number that generates savings at checkout, then enter it in the VIP Card or Alt ID field. If you do not have an active phone number then move on to the next step.



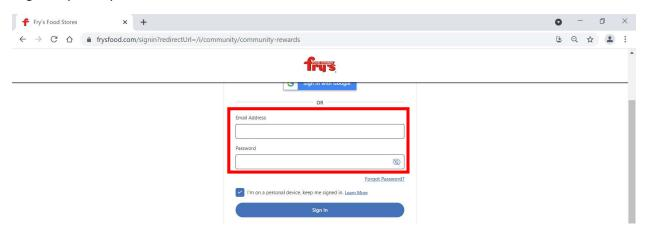
Step 5)

Uncheck the first two boxes, then check the third box to "agree to the Fry's Terms & Conditions". After agreeing, click the blue "Create Account" button.



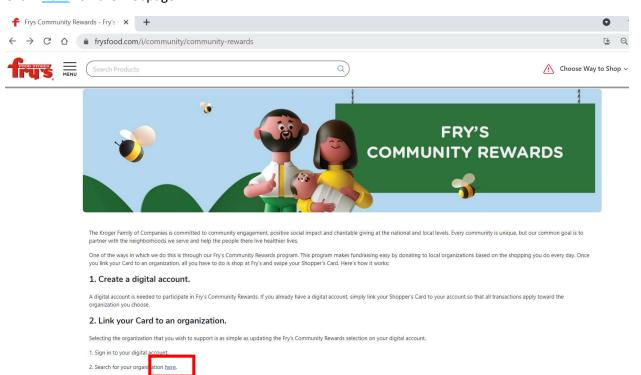
Step 6)

Log in to your Fry's account



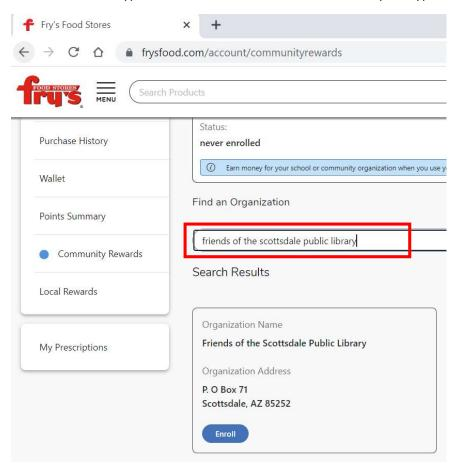
Step 7)

Click "here" on the webpage



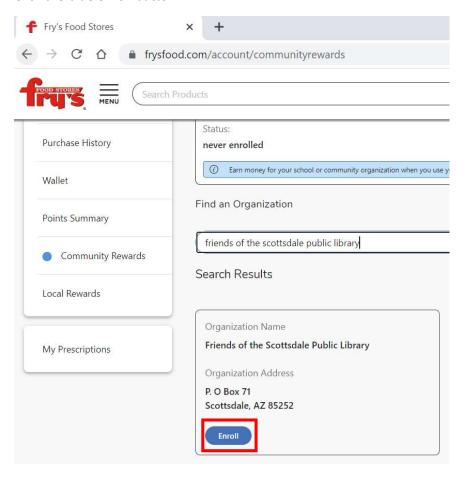
Step 8)

In the search bar, type "Friends of the Scottsdale Public Library" or type "QG941".



Step 9)

Click the blue enroll button



Step 10)

Go shopping, you are now enrolled! At checkout, enter your phone number associated with your Fry's Rewards and all of your savings will benefit the Friends of the Scottsdale Public Library!

